



# International Journal of PharmTech Research

CODEN (USA): IJPRIF, ISSN: 0974-4304 Vol.7, No.2, pp 247-253, 2014-2015

# **Fuzzy Logic Based Pervasive Health Care Monitoring System**

K.Kanchanadevi<sup>1</sup>\*, G.Revathi<sup>2</sup>

<sup>1</sup>Dept.of Mobile and Pervasive Computing,Anna University -BIT Campus,Trichy,India. <sup>2</sup>Dept. of Computer Science and Information Technology,Anna University -BIT Campus,Trichy,India.

**Abstract:** An advance communication system offersskilledcontact solution to the pervasive healthcare systems. The miniaturized sensors together with advance Ad hocnetwork technology create a wireless sensor networkthat continuously monitors the health state of patients. The proposed system for computing health parameters of patient consists of body temperature and heart rate pulse sensor connected to base station through a microcontroller and allowing device to be controlled and supervised by remote workstation. Proposed system continuously monitors pulse and temperature of patients at remote or in hospital. A wearable wireless sensor system is designed to continuously monitor and convey the bio-signals to the Doctor. In case of emergency alert will be issued to doctors in the form of alarm and e-mail.Doctor can also offer remote prescription for the patients. Patient's data stored at database is passed to fuzzy logic controller to get better accuracy and sum of data to be sent to the remote doctor. As the data read from sensor are imprecise at this point we design a Fuzzy logic controller, which is one of module in our computing prototype health condition. The FLC system receives context information from sensor as input and the fuzzification module converts input into fuzzy linguistic variable.

Keywords: Fuzzy Logic Controller (FLC), Wireless Sensor Network (WSN) Web service and ubiquitous computing.

## 1. Introduction

Over some years WSN have proved their potentiality in various applications. A WSN is a collection of typically small, battery-powered, autonomous, wireless devices. These devices have on-board processing, communication and sensing capabilities that can monitor physical or environmental conditions, such as temperature, sound, pressure, etc and pass data through a unidirectional or bi-directional network. The nodes are composed of low-power processor that has limited processing, memory device with limited storage capacity, a radio transceiver with a low-power internal/external antenna, low-data rate & limited range, sensors, and power source.Each device is normally battery operated. Examining each such single device individually might appear to have small utility [1] [2].

The advances of technology along with WSN's characteristics offer the maximum benefits to health care. A sensor network that is designed to sense the health parameters of a human being is a body sensor network (BSN). The nodes of BSNs are directly attached to human body and this requires utmost care. Some of the health care applications require the BSN to continuously operate gathering patient data for several days without user intervention. Such applications need to take care of the energy constraints of the sensor networks.

In this modern life health-care is a must for quality life of every individual. The growing population of developed countries and government's budget are directly proportional [1]. This represents challenges for health-care systems. One of the important challenges is to facilitate health-care for the senior citizens living independently [3]. Generally, health monitoring is performed on a periodic check basis, where the patient must remember its symptoms; the doctor performs some tests and plans a diagnostic, then monitors patient progress

along the treatment. Healthcare applications of wireless sensor networks allow in-home assistance, smart nursing homes, clinical trial and research augmentation. Before describing medical applications of BSNs, the following section focuses on several challenges and general aspects that describe this kind of technology. Challenges in healthcare application includes: low power, limited computation, security and interference, material constraints, robustness, continuous operation, and regulatory requirements with elderly people [4].

#### 2. Related Works

In this section some related approaches have been discussed. In [4] authors present the system architecture based on a three-tier Body Sensor Network. The BSN is responsible for health parameter's sensing, the sink is responsible for data aggregation from all sensors, fault tolerance, and outside communication, while the mobile device is responsible for data processing, calibration and presentation. As a result, if the mobile device malfunctions or is not present, data is not compromised.

In Phone-Centered Body Sensor Network Platform [1] [10] consists of one mobile phone, multiple sensor nodes, and a Cache-watch Sensor nodes and the Cache watch communicate directly with the phone via Bluetooth. With limitation of battery life, user acceptance, storage, with Bluetooth imposing power overhead along with minimum range.

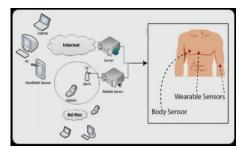
A Wireless Body Sensor Network (WBSN) for healthcare monitoring is presented in [11] where a sink and a central system are used. The sink acts as the "middleman" between the WBSN and the central system. The central system is a standard personal computer and is intended for hospital facilities rather than for personal use.

Another [12] solution to the growing problem of older adults care comes from the authors present the tele-care concept and provides some information about a pilot study. The need for thresholds to achieve flexibility and support a broad range of individuals is also mentioned.

Several approaches exist with different design goals, but the same purpose [1]: to provide health information to the patient, to the medical staff or for both. In this work we aim to provide a convenient mean to sense bio-signals, process it and show health information. Since nowadays almost everyone carries around a mobile phone with internet access, the choice seems obvious.

## 3. Methodology and Implementation

The proposed wireless body sensor network for health monitoring integrated into a three tier telemedicine system. The lowest level consist set of intelligent sensors or nodes. These are the reduced function devise. The second level is the personal server (Internet enabled PDA, cell-phone, or home computer). These are full function devices. The third level encompasses a network of remote server which is the remote application to which data or information is transferred.



## Figure 1: System Architecture.

#### 3.1. Operating Environment

Micro-controllers are useful to the extent that they communicate with other devices, such as sensors, motors, switches, keypads, displays, memory and even other micro-controllers. The microcontroller board chosen for this project is AT89S52 is a low-power, high-performance CMOS 8-bit microcontroller with 8K bytes of in-system programmable Flash memory. The AT89S52 provides the following standard features: 8K bytes of Flash,256 bytes of RAM, 32 I/O lines, Watchdog timer, two data pointers, three 16-bit timer/counters, a six-vector two-level interrupt architecture, a full duplex serial port, on-chip oscillator, and clock circuitry. The microcontroller is interfaced to the server through serial port communication. In this system, we used a 9600 baud connection with 8 data bits,no parity bit, and one stop bit. With this configuration, data can be sent over RF wireless communication.

Keil [8] is an IDE (Integrated Development Environment) which is used to develop an application program, compile and run it even the code can be debugged .It is a simulator where we can check the application code even in the absence of the hardware board. Keil is also a cross compiler. The process of development of the soft code on a processor for a particular application and which can be implemented on the target processor is known as Cross Development. In our design the main heart of the hardware module is the micro controller which is the programmable IC .The programming language used for developing the software to the micro controller is Embedded C. The KEIL cross compiler is used to edit, compile and debug this program. Programmer is used for burning the developed code on Keil into the micro controller Chip.

# 3.2. Sensors

Wearable sensors and systems have evolved to the point that they can be considered prepared for clinical application. The use of wearable monitoring devices that allow continuous or intermittent monitoring of physiological signals is critical for the advancement of both the diagnosis as well as treatment of diseases. Wearable systems are totally non-obtrusive devices that allow physicians to overcome the limitations of ambulatory technology and provide a response to the need for monitoring individual's over weeks or months.

### 3.2.1. Heart Beat Sensor

For heart beat sensor each time the heart muscle contracts. Blood is ejected from the ventricles and a pulse of pressure is transmitted through a circulated system. This pressure pulse when traveling through the vessels causes vessel wall displacement which is measurable at various points. In order to detect pulsatile blood volume changes by photo electric method, photo conductors are used. Normally photo resistors are used, for amplification purpose photo transistors are used. Light is emitted by LED and transmitted through the artery and the resistance of photo resistor is determined by the amount of light reaching it. With each contraction of heart, blood is forced to the extremities and the volume of blood in the finger increases, it alters the optical density with the result that the light transmission through the finger reduces and the resistance of the photo resistor is connected as a part of voltage divider circuit and produces a voltage that varies with the amount of blood in the finger.



Figure 2: Pulse sensor

## 3.2.2. Temperature Sensor

Due to unavailability of body temperature monitoring sensor during our experimentation we have utilized environmental temperature monitoring sensor [LM35]. The LM35 is a precision integrated-circuit temperature sensor, whose output voltage is linearly proportional to the Celsius (Centigrade) temperature. The LM385 is a voltage regulator diode. Analog to digital converter (ADC) is used for converting analog value got as input. ADC08031 is used as ADC, which gives a digital value with a serial output with digital temperature transmitter circuit. Its full-scale is up to +128 deg C. The output can be taken out by the following pins: CLK, ENA, respectively enable client-side and the clock as shown in figure 3.

These sensors use a solid-state technique to determine the temperature. They use the fact as temperature increases, the voltage across a diode increases at a known rate. (Technically, this is actually the voltage drop between the base and emitter - the Vbe - of a transistor. By precisely amplifying the voltage change, it is easy to generate an analog signal that is directly proportional to temperature.

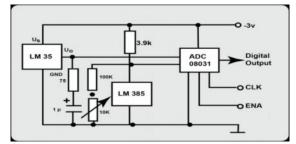


Figure 3: Voltage output with integrated circuit Temperature sensor LM35.

# 3.3. MAX232

The MAX232 [8] is an integrated circuit that converts signals from an RS-232 serial port to signals suitable for use in TTL compatible digital logic circuits. The MAX232 is a dual driver/receiver and typically converts the RX, TX, CTS and RTS signals. The drivers provide RS-232 voltage level outputs (approx.  $\pm$  7.5 V) from a single + 5 V supply via on-chip charge pumps and external capacitors. This makes it useful for implementing RS-232 in devices that otherwise do not need any voltages outside the 0 V to + 5 V range, as power supply design does not need to be made more complicated just for driving the RS-232 in this case. The receivers reduce RS-232 inputs (which may be as high as  $\pm$  25 V), to standard 5 V TTL levels. These receivers have a typical threshold of 1.3 V, and a typical hysteresis of 0.5 V.

#### 3.4. Microsoft Visual Studio

Microsoft Visual Studio [8] is an integrated development environment (IDE) from Microsoft. It can be used to develop graphical user interface (GUI) applications supported by Microsoft Windows, Windows Mobile, Windows CE, .NET Framework, .NET Compact Framework. Proposed system GUI shown bellows,

	Age, Pulse			
	10.50		Clear	
Crisp Output	Status : 12.4861727285164			
Report				
Crisp Inputs	Fuzzfication (Fuzzy Inputs)	Inference Engine	Fuzzy Output	
Age : 10		Triggered Rules	Status	
Pulse : 50		Rule :1	BelowNormal: 0.5	
	Pulse			
	Low:0.5			

Figure 4: User interface screen.

The GUI is created using Visual C# studio 2005, to display the measured temperature and pulse of the patient. The code written also determines the abnormalities of temperature and heart beat of a patient.

#### 3.5. MSSQL

MSSQL 2005 is used for storing bio-signals sensed by the sensors. After a body sensor generates a measurement, it transmits sensed data to the base station. The base station can be located within radio range of sensors. After data cleaning and summarizing, it is stored in the database (MSSQL) of the base station. The database will store all kinds of data such as sensed body/environment/ location/time data.

The doctor can check the patient condition by accessing the data from the server via the interface provided to him. Here the base station itself acts as server for receiving data from sensor and sending to caretaker or for remote monitoring by doctors.

#### **3.6. FUZZY LOGIC**

Fuzzy-logic theory [4] has been mainly applied to industrial problems including production systems. There has been significant attention given to modeling scheduling problems within a fuzzy framework. Several fuzzy logic based scheduling systems have been developed, although direct comparisons between them are difficult due to their different implementations and objectives. In general, a Fuzzy Logic System (FLS) is a nonlinear mapping of an input data vector into a scalar output. Figure 5 depicts a FLS that is widely used in fuzzy logic controllers. A FLS maps crisp inputs into crisp outputs, and this mapping can be expressed quantitatively as y = f(x). It contains four components: fuzzifier, fuzzy rules, inferenceengine, and defuzzifier.

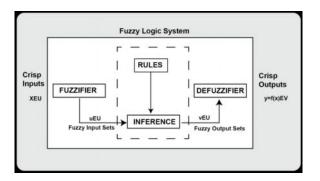


Figure 5: FLC Structure.

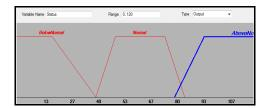
Here, we have designed a FLC system for health monitoring services, which is one of component in our pervasive computing prototype health status. The FLC system receives context information from sensor (sensor data stored in data base) equipments as the inputs of the FLC and the fuzzification module converts inputs into fuzzy linguistic variable inputs. On analyzing the data requirements of health services, four linguistic variables were defined, representing the physical sign of patient. The membership functions of these input and output parameters of the fuzzy logic are illustrated. The labels in the fuzzy variables are presented as follows,



Figure 6: Membership Functions for Input Age. Age= {infant, youth, adult, old};



Figure 7: Membership functions for input pulse. Pulse= {low, normal, critical}



## Figure 8: Membership functions for output status Status= {BelowNormal, Normal, AboveNormal}

Status values are evaluated based on rules given below:

If (Age is Infant) and (Pulse is Normal) then Status is Normal If (Age is Infant) and (Pulse is High) then Status is Normal If (Age is Youth) and (Pulse is High) then Status is Above Normal If (Age is Youth) and (Pulse is Low) then Status is Below Normal If (Age is Infant) and (Pulse is Low) then status is Below Normal If (Age is Youth) and (Pulse is Normal) then status is Normal If (Age is Adult) and (Pulse is High) then status is Above Normal If (Age is Old ) and (Pulse is Normal) then status is Normal If (Age is Adult) and (Pulse is Normal) then status is Normal If (Age is Adult) and (Pulse is Normal) then status is Normal If (Age is Adult) and (Pulse is Low) then status is Below Normal

# If (Age is Old) and (Pulse is High) then status is Above Normal If (Age is Adult ) and (Pulse is Normal)then status is Normal If (Age is Old) and (Pulse is Low) then status is Below Normal

age = 50 pulse = 50staus = 14.1 2 3 4 5 6 7 8 9 10 11 12 100 100 0

A sample fuzzy calculation at a value of context information point is described in Figure 9.

Figure 9: Sample fuzzy calculation.

To calculate status values for all the health data entries from database, first database connectivity is done using function "conn()" here default mssql server connection is made where the health data is stored using serial port communication. After fetching the data from database using "fetch()" function for fuzzfication it is evaluated using evalfis() and displayed. The final output is stored into text file with first column input pulse, second column as defuzzified output and third column as status as shown in figure 8.

conn = database('.',","); curs=exec(conn,'SELECT DISTINCT HBeatRate, Age FROM Demo1.dbo.StatusData'); Out =evalfis(t,b);

Status values are evaluated for all the health data entries stored in database. The status value is to be evaluated based on both age and pulse sensed. Here, status is evaluated by sensing the pulse value for different age groups. Keeping age as constant and sensed pulse sensor is attached to one person at a time. In the figure 11 shows defuzzified value for patient with age 32, where variation is shown in status/output if only pulse is considered as input, this is shown in figure 10 where the first graph is taken by considering pulse as only input to evaluate status of patient whereas graph second considers both age and pulse as input parameter as a result there is variation in the output (Figure 10). As in case of infant, if the pulse of new born is 95 then it is considered as normal with respect to age, if only pulse is taken as output without age then status may be wrong in some cases. Figure 12 shows the surface of the fuzzy systems.

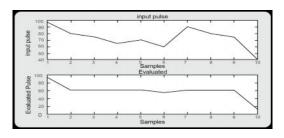


Figure 10: Plot for Input and Evaluated Pulse.

🖬 E	ditor -	C:Woci	iments and	I Setting	sWserWy Docu	
File	Edit	Text Go	Tools Deb	ug Deskt	op Window Help	X 5 K
1	8	1 X I	日間ウ	6 9	🗃 - 🔥 HEI - 🔤	» 🗆 💌
-1	대	- 1.0	+ +	1.1 3	·	
1	98.0	000000	93.783	817	above normal	~
2	80.0	000000	62.774	1648	normal	
3	75.0	000000	62.774	1648	normal	
4	65.0	000000	62.834	1796	normal	
5	70.0	000000	62.774	1648	normal	
6	60.0	000000	56.652	643	normal	
7	90.0	000000	62.774	1648	normal	
8	80.0	000000	62.774	1648	normal	
9	75.0	000000	62.774	1648	normal	
10	40.0	000000	13.966	5514	below normal	~
3 WW	v.m ×	out.txt	× m.m	× graph.	m ×	
plain text file			Ln 11 Col 1	I. OVR.		

Figure 11: Output text file

Figure 12: Surface of Proposed System

## Conclusion

This paper demonstrates the use of wearable and implantable Wireless Sensor Network as a key infrastructure enabling unobtrusive, constant, and ambulatory health monitoring. This new technology has potential to tender a wide range of assistance to patients, medical personnel, and society through continuous monitoring in the ambulatory environment, early detection of abnormal conditions, supervised restoration, and potential knowledge discovery through data mining of all gathered information. In this work, we have analyzed the on-line health monitoring system of temperature and pulse of patient using alarm and feedback/prescription from doctor given through mail. Any abnormalities in health conditions are informed via alarm to the doctor/emergency ambulance. Our study in this paper also demonstrates that fuzzy logic can be applied to health monitoring system using wireless sensor network for deciding final observation of patient health status based on bio-signal reading. This paper proves that wireless sensor networks can be widely used in healthcare applications. We believe that the role of sensor networks in medicine can be further enlarged and we are expecting to have a feasible and proactive prototype for wearable / implantable WSN system, which could improve the quality of life.

# References

- 1. Yongli Wang, *Member, IEEE*, and Xiaohua Hu, *Member*, 'Fuzzy Reasoning of Accident Provenance in Pervasive Healthcare Monitoring Systems' IEEE JOURNAL OF BIOMEDICAL AND HEALTH INFORMATICS, VOL. 17, NO. 6, November 2013.
- 2. Brad R. Geltz, Jacob A. Berlier, James M. McCollum, Ph.D. "Using the iPhone and iPod Touch for Remote Sensor Control and Data Acquisition", IEEE 2010.
- 3. Josephine Selvarani, "ONLINE HEALTH MONITORING SYSTEM USING ", presented publication in International Journal on Computer Science and Engineering" Karunya University, Coimbatore, 2011.
- 4. Orlando R. E. Pereira, Paulo A. C. S. Neves, Joel J. P. C. Rodrigues, "Mobile Solution for Three-tier Biofeedback Data Acquisition and Processing ", presented publication in the IEEE "GLOBECOM" proceedings, Portugal, 2008.
- 5. BegonyaOtal, Luis Alonso and Christos Verikoukis, "A new MAC Approach in Wireless Body Sensor Networks for Health Care ", presented publication in the IEEE "GLOBECOM" proceedings, Portugal, 2008.
- 6. BegonyaOtal, Luis Alonso and Christos Verikoukis, A new MAC Approach in Wireless Body Sensor Networks for Health Care, 2nd ed., R. M. Osgood, Jr., Ed. Berlin, Germany: Springer-Verlag, 1998.
- 7. http://www.nskelectronics.com/files/lm35.pdf
- 8. Heartbeat sensor, Available: http:// http://www.nskelectronics.com/heart\_beat.html
- 9. Sana Ullah, Pervez Khan et.al, A Review of Wireless Body Area Networks
- A Review of Wireless Body Area Networks for Medical Applications, arXiv:1001.0831v3 [cs.NI] 3 Aug 2010
- 11. L. Zhong, M. Sinclair, and R. Bittner, "A Phone-centered Body Sensor Network Platform Cost, Energy Efficiency &User Interface", presented at International Workshop on Wearable and Implantable Body Sensor Networks (BSN 2006), Cambridge, MA, USA, 2006.
- 12. S.-L. Chen, H.-Y.Lee, C.-A.Chen, C.-C.Lin, and C.-H. Luo, "A Wireless Body Sensor Network System for Healthcare Monitoring Application", presented at IEEE Biomedical Circuits and Systems Conference (BIOCAS 2007), Montréal, QC, Canada, 2007.
- 13. A. A. Reeves, J. W. P. Ng, S. J. Brown, and N. M. Barnes, "Remotely Supporting Care Provision for Older Adults", presented at International Workshop on Wearable and Implantable Body Sensor Networks (BSN 2006), Cambridge, MA, USA, 2006.